



Adapter Bracket Kit Includes:

LSG-FB2-2205GAL and LSG-FB2-2205PCY

far bar from and back are the only parts anelent between the GAE and FCT kit				
	Part #	art # Description		
	500933 500935	LSG; Flat Bar Adapt-Back-GAL or LSG; Flat Bar Adapt-Back-PCY	2	
	500937 500939	LSG; Flat Bar Adapt-Front-GAL or LSG; Flat Bar Adapt-Front-PCY	2	
	501484	Screw;FISIotMach3/8"16x1Zn	2	
	500392	Bolt; Hex 3/8"16x1 1/2Gr5Zn	6	
	501120	Nut; Nylock 3/8"16Zn	6	
	501085	3/16"-16 Flanglock Nut	2	
B2-2205SST				
	500936	LSG; Flat Bar Adapt-Back-SST	2	

LSG-F

	500936	LSG; Flat Bar Adapt-Back-SST	2	
	500940	LSG; Flat Bar Adapt-Front-SST	2	
	502153	Screw;FISIotMach3/8"16x1 SST	2	
	501086	Nut; Flange 3/8''16 SS	2	
	500394	Bolt; Hex 3/8"16x1 1/2 SS	6	
	501119	Nut; Nylock 3/8"16 SS	6	

*Quantities for Large Gates (LSG-**FB3-**2205XXX) will include a total of three (3) Flat Bar connections (drawing shows two).

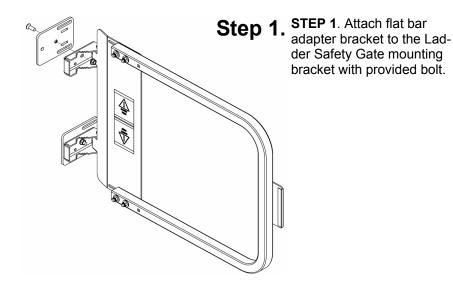
INSTALLATION INSTRUCTIONS

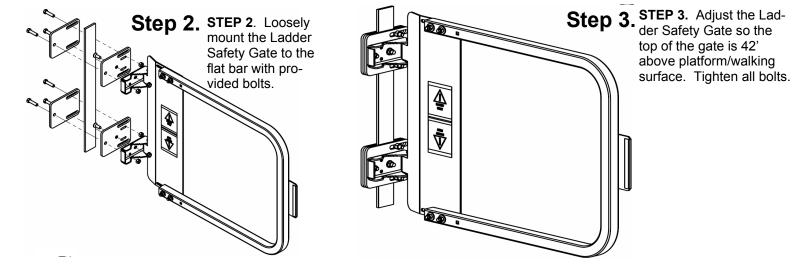
• Flat Bar Ladder Safety Gate Adapter Brackets

To Contact PS DOORS:

By Mail:	PS DOORS Safety Products Group	By Fax:	1-701-746-8340
	1150 S. 48th Street Grand Forks, ND 58201	Website:	www.psdoors.com
By Phone:	Phone 1-701-746-4519 Toll Free 1-877-446-1519	By Email:	4psinfo@psdoors.com

NOTICE This product is designed to work with the Ladder Safety Gate for various mounting applications. Once adapter brackets are installed refer to the Ladder Safety Gate O&M Manual for proper installation of the Ladder Safety Gate. Failure to do so may result in product failure.









Adapter Bracket Kit Includes:

LSG-LP2-2204GAL and LSG-LP2-2204PCY The LSG:Rail Adapt Clamp is the only part different between the GAL and PCY

The LSG;Kall Adapt Clamp is the only part different between the GAL and P					
Item # Part #		DESCRIPTION	QTY.		
501001 501003		LSG; Rail Adapt Clamp-GAL or LSG; Rail Adapt Clamp-PCY	4		
501087		Nut;Flange 5/16"18Gr2Zn	4		
	500422	Bolt;Hex5/16"18X1Gr5Zn	4		
	501947	Washer; Flat 3/8"Zn	8		
	500456	Bolt;Tap3/8''16x6Gr5Zn	4		
	501120	Nut;Nylock 3/8''16 Zn	4		
LSG-LP2-2204SST					
	502127	LSG; Rail Adapt Clamp-SST	4		

502127	LSG; Rail Adapt Clamp-SSI	4	
501088	Nut;Flange 5/16''18 SS	4	
500423	Bolt;Hex5/16"18X1SS	4	
501945	Washer; Flat 3/8"SS	8	
502152	Bolt;Tap3/8"16x6SST	4	
501121	Nut;Nylock 3/8"16 SS	4	

*Quantities for Large Gates (LSG-*LP3*-2204XXX) will include a total of three (3) Large Pipe connections (drawing shows two).

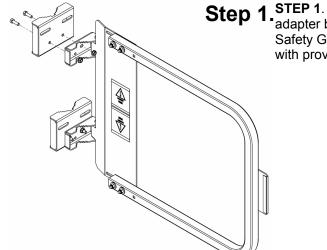
INSTALLATION INSTRUCTIONS

• Large Pipe Ladder Safety Gate Adapter Brackets

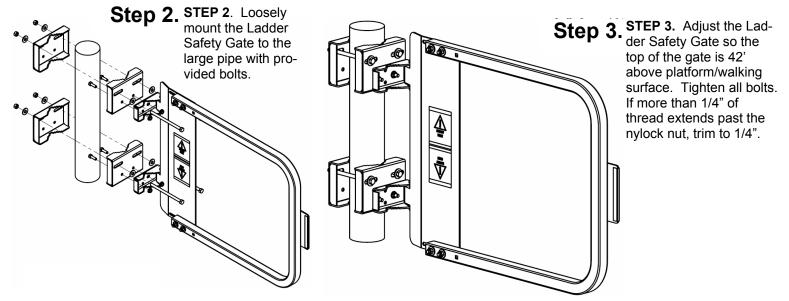
To Contact PS DOORS:

By Mail:	PS DOORS Safety Products Group	By Fax:	1-701-746-8340
	1150 S. 48th Street Grand Forks, ND 58201	Website:	www.psdoors.com
By Phone:	Phone 1-701-746-4519 Toll Free 1-877-446-1519	By Email:	4psinfo@psdoors.com

NOTICE This product is designed to work with the Ladder Safety Gate for various mounting applications. Once adapter brackets are installed refer to the Ladder Safety Gate O&M Manual for proper installation of the Ladder Safety Gate. Failure to do so may result in product failure.



1. STEP 1. Attach Large Pipe adapter bracket to the Ladder Safety Gate mounting bracket with provided bolts.





• Angle Iron Ladder Safety Gate Adapter Brackets

To Contact PS DOORS:

By Mail:	PS DOORS Safety Products Group	By Fax:	1-701-746-8340
	1150 S. 48th Street Grand Forks, ND 58201	Website:	www.psdoors.com
By Phone:	Phone 1-701-746-4519	By Email:	4psinfo@psdoors.com

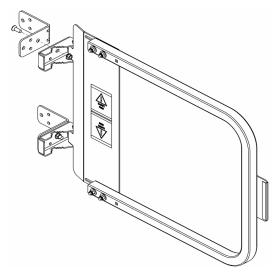
NOTICE This product is designed to work with the Ladder Safety Gate for various mounting applications. Once adapter brackets are installed refer to the Ladder Safety Gate O&M Manual for proper installation of the Ladder Safety Gate. Failure to do so may result in product failure.

Adapter Bracket Kit Includes: LSG-AC2-2206GAL and LSG-AC2-2206PCY

LSG-AC2-2206GAL and LSG-AC2-2206PCY The LSG;Angle ClampFront and Back are the only parts different between the GAL and PCY Kit					
Part # Description					
500924 500926	LSG; Angle Clamp Back-GAL or LSG; Angle Clamp Back-PCY	2			
500928 500930	LSG; Angl Clamp Front-GAL or LSG; Angle Clamp Front-PCY	2			
501484	Screw;FISIotMach3/8"16x1Zn	2			
501085	Nut; Flange 3/8''16Gr2Zn	2			
500418	Bolt; Hex 5/16" 18x1 1/2Gr5Zn	8			
500392	Bolt; Hex 3/8'' 16x1 1/2Gr5Zn	4			
501126	Nut; Nylock 5/16''18Zn	8			
501120	Nut; Nylock 3/8''16Zn	4			
* These items are used for angles greater than 2 1/2", they replace the 5/16" nuts and bolts.					
LSG-AC2-2206SST					

C	2-2206SS	T	
	500927	LSG; Angle Clamp Back-SST	2
	500931	LSG; Angle Calmp Front-SST	2
	502153	Screw;FISIotMach3/8''16x1 SST	2
	501086	Nut; Flange 3/8"16 SS	2
	500419	Bolt; Hex 5/16"18x1 1/2 SS	8
	500394	Bolt; Hex 3/8"16x1 1/2 SS	4
	501121	Nut; Nylock 5/16"18 SS	8
	501119	Nut: Nylock 3/8"16 SS	4

*Quantities for Large Gates (LSG-**AC3**-2206XXX) will include a total of three (3) Angle connections (drawing shows two).



STEP 1. Attach angle iron adapter bracket to the Ladder Safety Gate mounting bracket with provided bolt.

